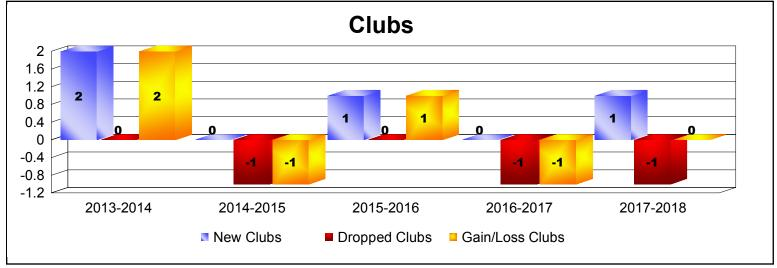
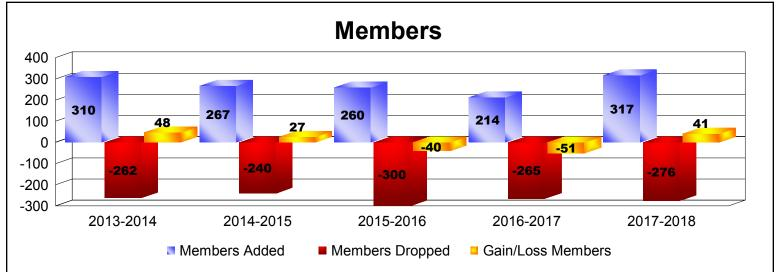
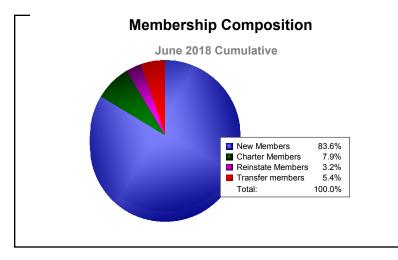
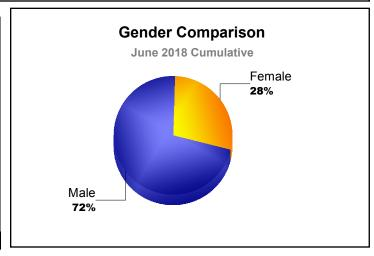
District 5M 8 As of June 2018 Cumulative

Year	New Clubs	Dropped Clubs	Gain/ Loss Clubs	New Members	Charter Members	Reinstate Members	Transfer Members	Total Member Added	Total Members Dropped	Gain/ Loss Members
2013-2014	2	0	2	207	89	7	7	310	-262	48
2014-2015	0	-1	-1	247	6	10	4	267	-240	27
2015-2016	1	0	1	224	24	7	5	260	-300	-40
2016-2017	0	-1	-1	194	3	11	6	214	-265	-51
2017-2018	1	-1	0	265	25	10	17	317	-276	41
Average	1	-1	0	227	29	9	8	274	-269	5









MBR0065 Page 1 of 1 8/27/2018 9:20:58AM